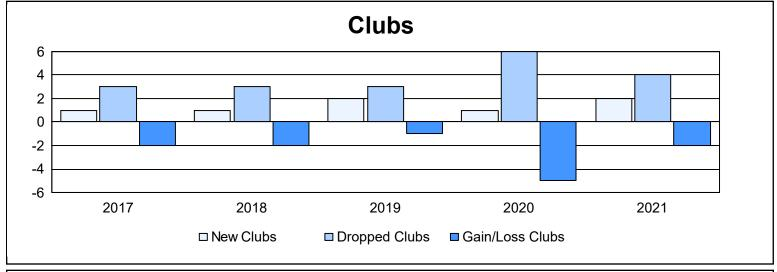
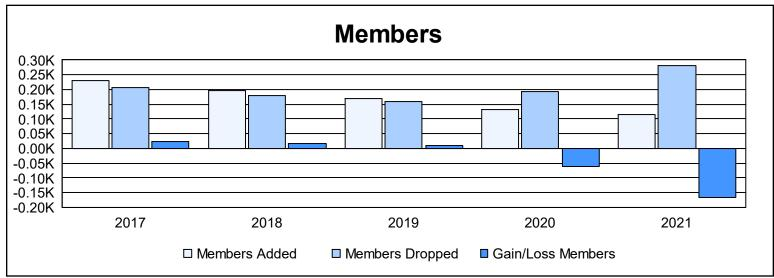
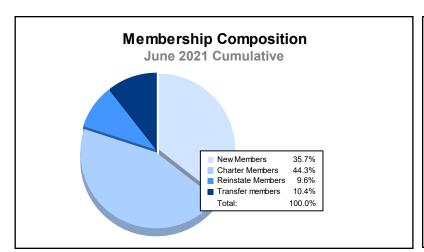
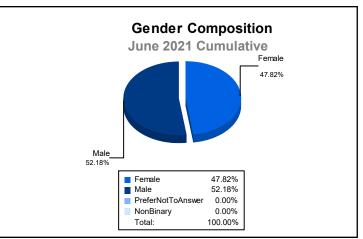
District 19 A As of June 2021 Cumulative

Year	New Clubs	Dropped Clubs	Gain/ Loss Clubs	New Members	Charter Members	Reinstate Members	Transfer Members	Total Member Added	Total Members Dropped	Gain/ Loss Members
2016-2017	1	3	-2	183	31	9	8	231	207	24
2017-2018	1	3	-2	163	26	4	4	197	181	16
2018-2019	2	3	-1	100	54	10	4	168	158	10
2019-2020	1	6	-5	89	25	16	3	133	193	-60
2020-2021	2	4	-2	41	51	11	12	115	281	-166
Average	1	4	-2	115	37	10	6	169	204	-35









MBR0065 Page 2 of 2 11/15/2021 2:31:26AM